## **Citizens Advisory Committee** San Francisco County Transportation Authority









**APROVEMENT** 

PROJECT





Water Power



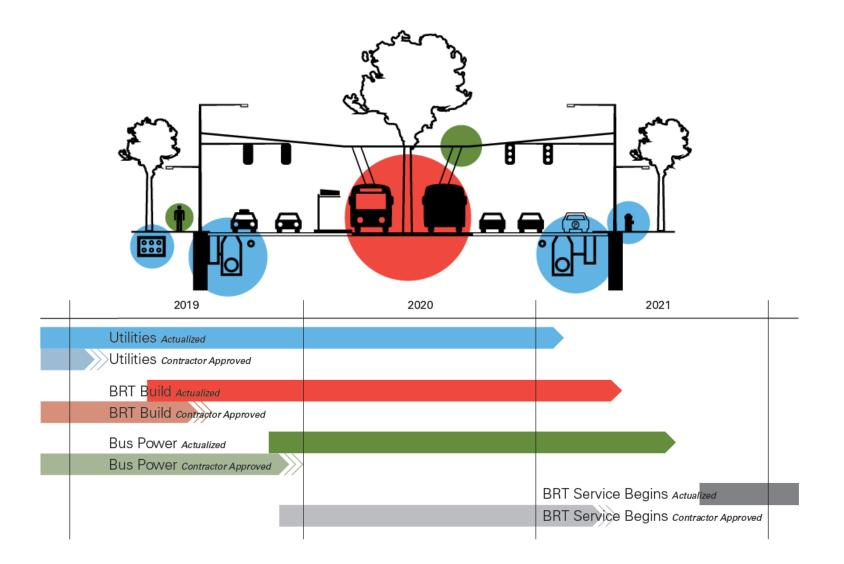
## **Construction Update**

#### Construction update

- Construction is approximately at 26% completion (25% in December)
  - Updated calculation excludes administrative items, costs from unforeseen site conditions
  - Would be change from 29% to 31% using previous calculation method
- Joint trenching ongoing
- Addressing utility conflicts
- Sewer installation resuming intensive night work
  - 49% complete, (was 46% in December)
- Water main installation
  - 38% complete (was 33% in December)
- Sidewalk replacement work outreach to affected blocks ongoing
- Light pole installation projected to begin late Spring 2019




#### Schedule Update




#### Utility Phases

• Phases 1A and 1B underway. Expected completion summer 2019



• Phases 1C and 1D scheduled spring 2019-spring 2020

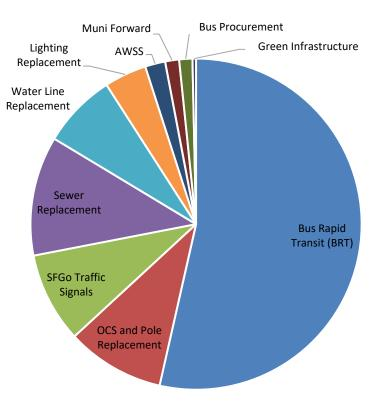


### Project Controls

- Accelerating work where possible
  - Procedural adjustments
    - Changing chlorination activity from 5 working to 7 calendar days
    - Trolley wire installation after OCS pole installation
    - OCS duct bank installation independent of utility work
    - Special Traffic Permits to extend workhours
    - Advance identification of major conflicts
      - Updates of project design
      - Exploratory potholing
      - Mapping subsurface conflicts
    - Slip lining to reduce days of sewer work
    - Water resequencing
    - Seeking Caltrans permission for weekend daytime traffic lane shut downs
  - Increasing staff capacity
    - 6-day work weeks
    - Strategic use of double shifts
    - Allocating more staff resources to project delivery

# Project Controls

PROJECT BUDGET-BY PROGRAM	
San Francisco Municipal Transportation Agency & San Francisco County Transportation Authority	
Van Ness Bus Rapid Transit, San Francisco, CA	
Small Starts Project Construction Phase	
Program Name	Guaranteed Maximum Price Total (X000)
Bus Rapid Transit (BRT) ]	165,639
OCS and Pole Replacement Core Project \$222,605	29,691
SFGo Traffic Signals	27,276
Sewer Replacement	36,140
Water Line Replacement	22,506
Lighting Replacement	12,786
Emergency Firefighting System Replacement (AWSS)	6,087
Muni Forward	4,194
Bus Procurement	3,980
Green Infrastructure	1,081
Total Project Cost	309,378



### Potential Claims

- Contractor has filed 3 certified claims
  - -\$24,391,907
  - 279 days total
  - All rejected, negotiations ongoing
- Dispute Review Board established

## Business Support

- Partner with Office of Economic and Workforce Development
  - Legal services
  - Financial assistance
  - Training and technical assistance
  - Legal assistance
  - Grant and loan programs
- Van Ness Business Advisory Committee monthly meetings provide businesses project updates and address issues
- Monthly, public speaker series brings customers to corridor businesses
- Additional signs, banners and standalone signs installed
- Temporary lighting installed
- Advertising space on Muni buses available to affected merchants

# Outreach

- Ongoing
  - Weekly 14-day Construction Forecast (web, email, text message), weekly "Weekend Release" press release
  - Twice weekly Community Drop-in Office Hours (Tue. 2:00-4:00 p.m., Fri. 10:00 a.m.-noon, excluding holidays)
  - 72-hour noticing for night work
  - "Meet the Expert" speaker series
  - Active Van Ness BRT Community Advisory Committee and Van Ness Business Advisory Committee
  - Briefings to public officials
  - Quarterly newsletters
  - Open for Business marketing program





## Thank you



